RESULTS PRESENTATION FY2022

PROMOTORA DE INFORMACIONES, S.A. February 28th, 2022

DISCLAIMER

The information contained in this presentation has not been independently verified and is, in any case, subject to negotiation, changes and modifications.

None of the Company, its shareholders or any of their respective affiliates shall be liable for the accuracy or completeness of the information or statements included in this presentation, and in no event may its content be construed as any type of explicit or implicit representation or warranty made by the Company, its shareholders or any other such person. Likewise, none of the Company, its shareholders or any of their respective affiliates shall be liable in any respect whatsoever (whether in negligence or otherwise) for any loss or damage that may arise from the use of this presentation or of any content therein or otherwise arising in connection with the information contained in this presentation. You may not copy or distribute this presentation to any person.

The Company does not undertake to publish any possible modifications or revisions of the information, data or statements contained herein should there be any change in the strategy or intentions of the Company, or occurrence of unforeseeable facts or events that affect the Company's strategy or intentions.

This presentation may contain forward-looking statements with respect to the business, investments, financial condition, results of operations, dividends, strategy, plans and objectives of the Company. By their nature, forward-looking statements involve risk and uncertainty because they reflect the Company's current expectations and assumptions as to future events and circumstances that may not prove accurate. A number of factors, including political, economic and regulatory developments in Spain and the European Union, could cause actual results and developments to differ materially from those expressed or implied in any forward-looking statements contained herein.

The information contained in this presentation does not constitute an offer or invitation to purchase or subscribe for any ordinary shares, and neither it nor any part of it shall form the basis of or be relied upon in connection with any contract or commitment whatsoever.

ESG: Sustainalitycs Rated Badge: Copyright ©2022 Sustainalytics. All rights reserved.



2022 CORPORATE HIGHLIGHTS

01

JOSEPH OUGHOURLIAN

Grupo PRISA Chairman

2022: CORPORATE HIGHLIGHTS

2022-2025 STRATEGIC ROADMAP

For the first time in history, the Group presented a roadmap with clear and ambitious goals for 2025.

A plan based on 5 strategic pillars that constitute the framework for the future.

2 SUSTAINABILITY MASTER PLAN

Aiming to bolster sustainability the Group launched a Master Plan focused on three clear commitments and 17 goals aligned with the SDGs.

3 DEBT REFINANCING

Strengthening the Group's balance sheet structure and enhancing flexibility and optionality: extended maturities, cost reduction, covenant redefinition and early prepayment optionality.

MANDATORY CONVERTIBLE NOTES

Issuance of convertible notes on the nominal of €130m oversubscribed, showing robust commitment of current shareholders with Prisa's strategic planning.

2022 HAS BEEN A YEAR FULL OF CHALLENGES WE HAVE SUCCESSFULLY OVERCOME

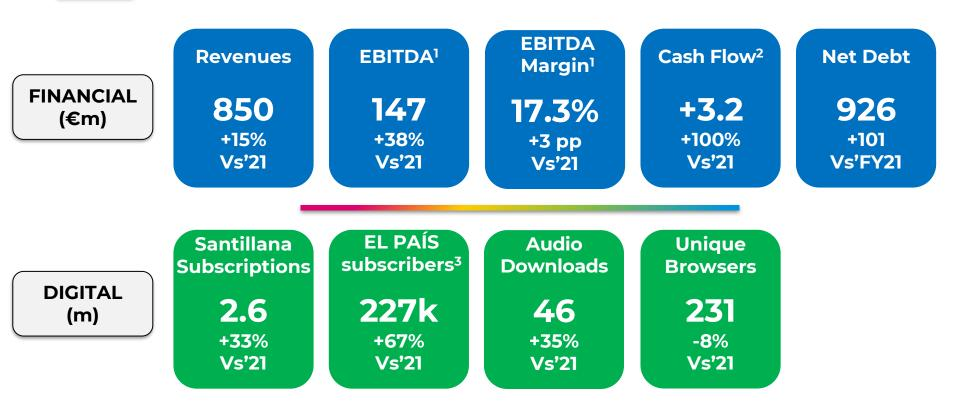
2022: GUIDANCE EXCEEDED



FOCUSED ON ACHIEVING 2025 ROADMAP

(1) EBITDA Margin excluding severance expenses(2) One offs including M&A and refinancing costs and Severance payments

2022: ROBUST SET OF RESULTS



1) Excluding severance expenses

2) Excluding One-Offs and including 2022 Brazil's PNLD collected in 2023

3) Digital-only subscribers

PRISA GROUP FINANCIALS

PILAR GIL

Grupo PRISA CFO

2022: PRISA'S FINANCIAL HIGHLIGHTS



2022 RESULTS

Strong performance of both business lines boosted by subscription models (both in Education and Media), Radio advertising recovery and cost control.

ADJ. CASH FLOW EX ONE-OFFS IMPROVEMENT

2

Adjusted CF ex one-offs improvement driven by operational growth and working capital management. Group maintains a strong cash position. 3

DEBT REFINANCING & MANDATORY CONVERTIBLE NOTES

2022 refinancing to gain flexibility and reduce costs.

Convertible notes issued to partially prepay the junior tranche of the Company's syndicated financial debt, which is the most expensive.

MANDATORY CONVERTIBLE NOTES

TOTAL OFFERING REDUCE FINANCIAL COST OF DEBT Improving the Company's financial position €130m and achieving greater cash flow stability. 100% **REDUCE FINANCIAL LEVERAGE** SUBSCRIBED Strengthening the Company's balance sheet DEMAND EXCEEDED THE OFFERED AMOUNT and increasing headroom over financial covenants. SHAREHOLDER SUPPORT **USE OF FUNDS:** Issuance completed in the second phase Partial prepayment of the demonstrating shareholder support to the **Company's syndicated financial debt** group's strategic plan and the direction in which the group is headed.

DEMAND FOR CONVERTIBLE NOTES ON THE NOMINAL OF €130m HAVE BEEN EXCEEDED

2022: OPERATIONAL RESULTS PRISA GROUP

REVENUES

Strong performance of both business lines boosted by subscription revenues.



EBITDA EX SEVERANCE EXPENSES

Improvement due to cost control and operational improvement.



EBITDA MARGIN (%) Increase in margins driven by efficiencies compensating inflation growth.

+3pp_{vs.2021}

RESULTS (€m)	2022	2021	Var.	Q4'22	Q4'21	Var.
Revenues	850	741	15%	263	255	+3%
Expenses	713	678	5%	194	210	-8%
EBITDA	138	63	118%	68	45	+52%
% Margin	16.2%	8.5%	+8 pp	26.0%	17.7%	+8 pp
EBITDA ex severance costs	147	107	+38%	72	65	+11%
% Margin	17.3%	14.4%	+3 pp	27.2%	25.3%	+2 pp
ЕВІТ	63	-20		43	9	+370%

DESPITE MACRO DIFFICULTIES, RESULTS REFLECT RESILIENCE OF THE GROUP'S BUSINESSES

2022: NET RESULT PRISA GROUP

COMPARABLE NET PROFIT

PRISA net profit reached -€13m in 2022 compared to -€91m in 2021



FINANCIAL RESULT Financial result worsens slightly despite significant rise in interest rates.



TAX EXPENSE

Improvement thanks to tax efficiencies, specially in Santillana.

-51% vs. 2021

RESULTS (€m)	2022	2021	Var.	Q4'22	Q4'21 Var.
EBIT	63	-20		43	9 370 9
Financial result	-72	-63	-14%	-30	-18 -67 9
Equity method companies	6	1	+326%	2	1 519
Profit before tax	-3	-82	+96 %	15	-7 -
Tax Expense	10	21	-51%	-1	11
Results from discontinued activities	0	-3		0	-3
Minority interest	0	1		1	3 -639
Net Profit	-13	-107	+88%	15	-25 -
Comparable Net Profit	-13	-91	+86%	15	-9 -

1

COMPARABLE NET PROFIT IMPROVEMENT OF 86% MAINLY DRIVEN BY OPERATING RESULTS

2022: CASH FLOW PRISA GROUP

CF BEFORE INTEREST

Besides the EBITDA improvement, working capital management, lower IFRS payments and Capex control (6.1% on revenues in line with 2021, despite the focus on digital investments)



ADJ. CASH FLOW EX ONE-OFFS Improvement despite the increase in interest paid which is offset by operational improvements



M&A and REFINANCING

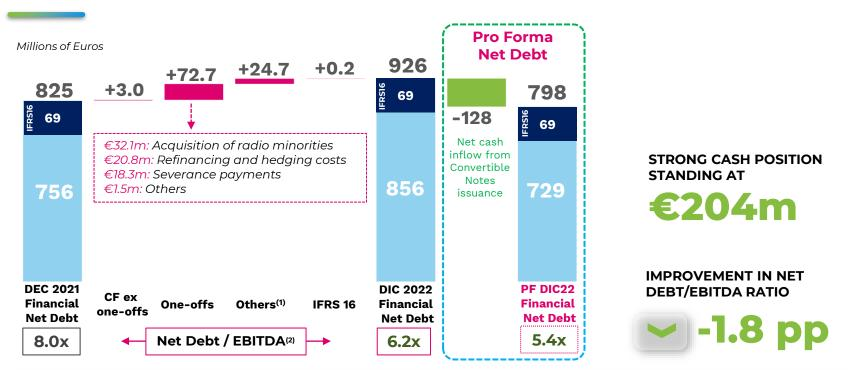
Radio minority purchase to reinforce our Media project, refinancing costs to gain flexibility & stability and interests rate hedging

Excludes FX impact on Cash Balance.	2022 (€m)	2021 (€m)	Var (%)		4'22 €m)	Q4'21 (€m)	Var (%)
EBITDA ex Sever. Expenses	147	107	+38%		72	65	+11%
Working Capital	0	9		-	24	-18	-37%
Сарех	-52	-45	-14%		-17	-15	-10%
Taxes	-15	-13	-17%		-3	-1	-120%
Others ⁽¹⁾	-8	7			-2	-3	+39%
IFRS 16	-24	-26	+8%		-6	-7	+3%
CF before interests	48	38	+ 27 %		19	20	-4%
Interest paid	-51	-36	-40%	.	-25	-20	-24%
Cash Flow ex one-offs	-3	2			-5	0	
2022 PNLD ⁽²⁾	6	0			6	0	
Adj. Cash Flow ex one-offs	3	2	+100%		1	0	+214%
Severance expenses	-18	-30	+40%		-3	-10	+70%
M&A and Refinancing	-54	-37	-47%		-5	-21	+77%
Cash Flow	-76	-66	-15%		-13	-31	+57%

IMPROVEMENT IN OPERATING CF BOOSTS CF EX ONE-OFFS (ADJUSTING PNLD 2022) DESPITE THE INCREASE IN INTERESTS PAYMENTS

Others includes Financial investments, other cash flows, dividends and divestments.
 Pending 2022 PNLD due to government delay which was collected in 2023.

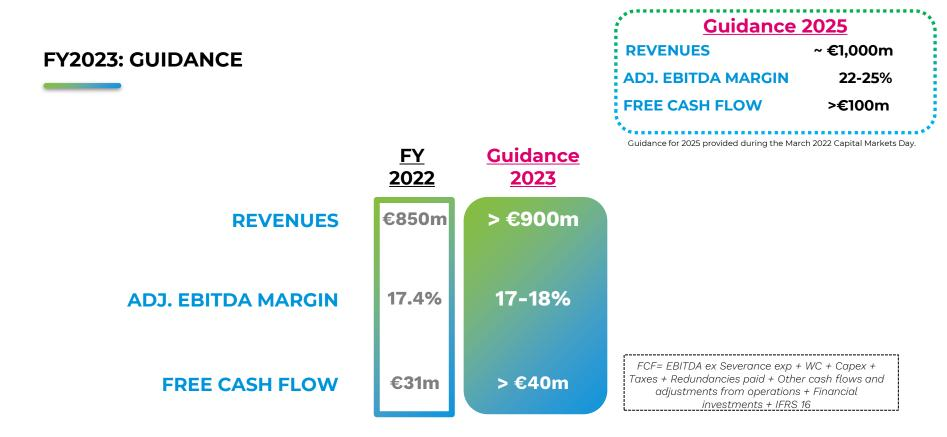
FINANCIAL NET DEBT EVOLUTION



DELEVERAGING SUPPORTED BY OPERATIONAL IMPROVEMENT AND PARTIAL DEBT PREPAYMENT

(1) Includes mainly PIK , accrued interest, capitalized fees and impact of FX on Net debt

(2) Net Debt/EBITDA ratio calculated as the financial leverage criteria defined on the Refinancing agreements.



AMBITIOUS GUIDANCE FOR 2023 DESPITE MACRO UNCERTAINTIES (HIGH INFLATION AND INTERESTS RATES). ON TRACK TOWARDS OUR 2025 ROADMAP GOALS

TADIOLISERANDER - UNION

PRISA MEDIA

CARLOS NÚÑEZ

PRISA Media CEO

2022: PRISA MEDIA AUDIENCE

AUDIENCE vs. 2021 23m +5% Radio listeners⁽¹⁾ 1.2m +3% Print readers⁽¹⁾ 231m -8% Unique Browsers⁽²⁾ 45m +35% Audio downloads⁽²⁾ 80m Total Listening Hours⁽²⁾ 113m +17% Video plavs⁽²⁾ 145m +8% Followers vs. CMD

(5) Comscore

(6) ECAR

(7) IPSOS

(8) INRA

(1) Daily average. (2) Monthly average (3) GFK (4) EGM

SPAIN

USA

- In digital audience, Prisa Media is the first media group with 24.9m unique users⁽³⁾, just behind Google, Facebook, Amazon and Microsoft...
- ...including the **leading** newspapers both in general news (El País, 17.3m uu⁽³⁾) and in sports (As, 15.0m uu⁽³⁾) that also have the **highest** engagement among their peers.
- In Radio, Cadena SER is the **leading group** with 43%⁽⁴⁾ market share.
- In Press, El País is the leading **newspaper** with 758k⁽⁴⁾ daily readers and As manages 402k⁽⁴⁾ daily readers.
- Prisa Media managed 14m uu during **2022**, with El País leading the Hispanic market in General News⁽⁵⁾ and As growing its position as one of the top sports brands.



COLOMBIA

- Prisa Media is the **leading radio** group with 28%⁽⁶⁾ market share.
- EL País is the 4th general newspaper with 1.9m uu⁽⁵⁾ and AS is the **1**st sports **newspaper** with 6.1m uu⁽⁵⁾.



CHILE

- Prisa Media is the **leading radio group** with $46\%^{(7)}$ market share.
- El País is the 4th general newspaper with 1.3m uu⁽⁵⁾ and As is the **1**st sports outlet with 5.0m uu⁽⁵⁾.

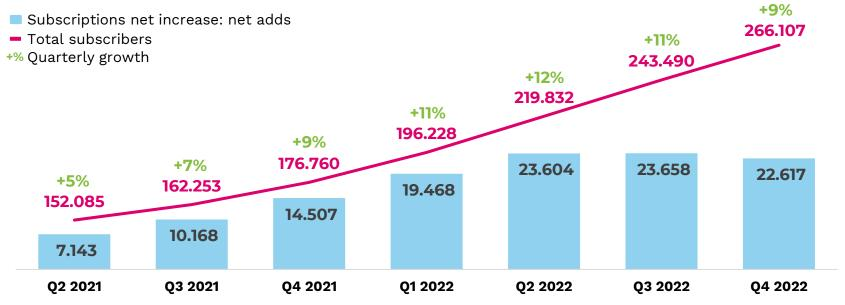


MEXICO

- El País is the **2nd general newspaper** with 5.8m uu⁽⁵⁾ and As is the **5th sport** outlet with 6.0m uu⁽⁵⁾.
- Radiópolis is the second radio group with 14%⁽⁸⁾ market share

OUTSTANDING LEADERSHIP IN THE PRESS DIGITAL SUBSCRIPTIONS HISPANIC MARKET

EL PAÍS DIGITAL SUBSCRIPTION EVOLUTION (k)





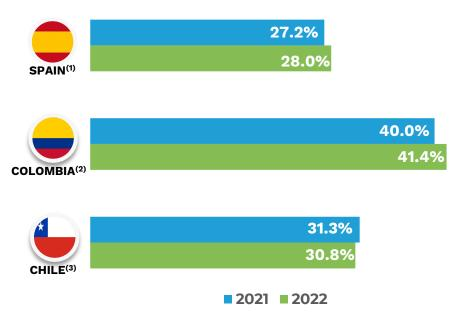
- □ >266k subscribers, of which >227k are digital-only
- □ >90k digital-only net additions in 2022
- □ 11% Compound Quarterly Growth Rate in 2022

OUR WELL DIVERSIFIED ADVERTISING MIX (RADIO, DIGITAL, PRESS AND MAGS) LED TO A HEALTHY +4% GROWTH

KEY INSIGHTS

- Outstanding growth of radio markets across our geographies (Spain +8%, Colombia +16%, Chile +10%).
- Weak performance of digital press market in Spain (-0.1%) due to bad behavior of national markets (-9%) vs. regional markets (+20%).
- **USA ramping up** (direct sales +35% vs. 2021) and launch of +MAS audiences with other top LatAm newspapers.
- Market share increases in Spain and Colombia.

PRISA MEDIA MARKET SHARES



2022: PRISA MEDIA KEY INDICATORS

Advertising:

- Net advertising revenue growth by 4% vs. 2021 despite being a year with low visibility and uncertainty.
- Advertising revenue growth mainly driven by local and International.

Paid content (Circulation):

• Revenue increased by 4% in the year mainly driven by online circulation that offsets the decline in offline circulation.

Efficient cost control with fixed expenses lowering by 9% compared to 2021, despite business growth.

+€10m EBITDA ex severance payments improvement vs. 2021.

RESULTS (€m)	2022	2021	Var.	Q4'22	Q4'21	Var.
Revenues	404	383	+5%	126	120	+5%
Advertising	310	298	+4%	100	98	+2%
Circulation	54	52	+4%	13	13	+6%
Others	40	33	+22%	13	10	+31%
Expenses	356	373	-5%	96	110	-12%
Variable expense	71	62	+16%	22	20	+10%
Fixed expense	285	312	-9%	74	90	-17%
EBITDA	48	10 +	-383%	29	10	+191%
EBITDA ex sev. Exp.	52	42 •	+24%	30	27	+11%
Adj. EBITDA Margin	12.9 %	10.9% +	⊦2 pp	23.8%	22.5%	+1 pp

2022 PRISA MEDIA MILESTONES – ON TRACK TO ACCOMPLISH 2025 STRATEGIC PLAN GOALS



DESPITE A CHALLENGING YEAR, PRISA MEDIA HAS OVERCOME THE 2022 MILESTONE TOWARDS ACHIEVING THE 2025 BUSINESS PLAN GOALS

SANTILLANA

04

FRANCISCO CUADRADO

Santillana CEO

2022: SANTILLANA OVERVIEW





DIDACTIC General post pandemic recovery



PUBLIC MARKET

Outstanding performance in Mexico offsets lower than expected results in Brazil's PNLD



LEARNING SYSTEMS SUBSCRIPTIONS EVOLUTION (k)

Acceleration of subscription models with outstanding results in both South and North Campaigns





- 2022 closed with South Campaign subscriptions +34% and North Campaign subscriptions +28%
- □ +117% YoY growth of supplemental and ELT models driven by cross-selling

2.626

2022: SANTILLANA KEY INDICATORS

Private business

- Campaign revenues increased by 43%.
- Strong performance of subscription models supported by transformation strategy.
- **Didactic business recovery** supported by return to normality in LatAm schools and extraordinary sales in Argentina.

Public business

• Outstanding performance in Mexico, part of Brazil's 2022 PNLD collected in 2023 due to delays (€6m).

FX impact: Revenues (+€37.6m) & EBITDA (+€6.8m).

KPIS	2022	2021	Var.
Total subscriptions (k)	2.626	1.976	33%
Campaign revenues* (€m)	183	128	43%
% Subscription model sales / Private sales	63%	63%	0%

RESULTS (€m)	2022	2021	Var.	Q4'22	Q4'21	Var.
Revenues	447	359	25%	137	135	1%
Expenses	351	290	21%	97	97	-1%
EBITDA	96	69	39%	41	38	6%
EBITDA ex severance expenses	102	75	35%	43	41	6%
Adj. EBITDA Margin	22.8 %	21.0%	+2pp	31.6%	30.2%	+1pp

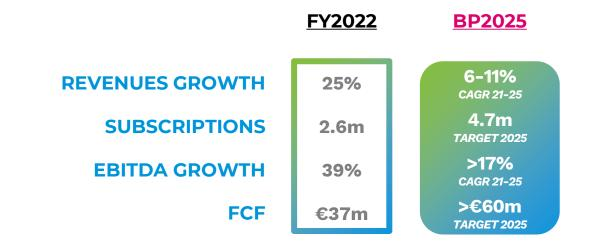
STRONG RESULTS DRIVEN BY THE RECOVERY IN PRIVATE BUSINESS, WITH SIGNIFICANT CONTRIBUTION OF SUBSCRIPTION MODELS

*Revenues from the South campaigns occur between Q4 of the previous year and Q1, Q2 and Q3 of the current year. For the North campaign, campaign revenues are in line with the fiscal year.

2022 SANTILLANA MILESTONES – ON TRACK TO ACCOMPLISH 2025 STRATEGIC PLAN GOALS



2022 SANTILLANA MILESTONES – ON TRACK TO ACCOMPLISH 2025 STRATEGIC PLAN GOALS



DESPITE A CHALLENGING YEAR, SANTILLANA HAS OVERCOME THE 2022 MILESTONE TOWARDS ACHIEVING THE 2025 BUSINESS PLAN GOALS

PRISA IMPACTA

05



ROSA JUNQUERA

Grupo PRISA CSO

CONTINUOUS DEVELOPMENT OF PRISA'S SUSTAINABILITY MASTER PLAN 22-25



Our three priority commitments



Impact on students, schools, audiences and society

Driving global sustainability with education, news and information

Contributing to the development of our talent, promoting diversity and equality

Acting to reduce our environmental impact

Improving ESC management of the supply chain

Responsible management

A commitment to change from within

Committed governance

Transparency in governance

Leading the **progress and transformation of** educational centers in Latin America

Promoting **awareness of social and environmental challenges** through content

Safeguarding the **quality of democracy**, with complete and truthful information

Driving **change towards sustainable development** among audience, students and advertisers

Promoting ESG from **governing bodies**

Striving for **excellence in ethics**, **compliance** and in our relationship with stakeholders

ESG HIGHLIGHTS



	QUARTER HIGHLIGHTS
-	 100% of the Compartir, UNOi, Educa, and Richmond new projects in Colombia use sugarcane paper (biodegradable, recyclable, and compostable)
E	 Los40 Music Awards continued commitment to sustainability with local suppliers, reduction of single-use plastics, and use of 100% renewable energy, among other initiatives
S	 PRISA has reached an agreement with Recumadrid for the management and recycling of 100% of the paper generated by Cadena SER, contributing to generating 18 months of work for people at risk of social exclusion
5	 The Santillana's social and education inclusion program, #VoyaSer, finalist in the Social Responsibility and Sustainability Week Awards
6	 Bloomberg ESG Transparency Index, increasing in 2022 by more than 13 points compared to 2021 (60 vs 47)
G	 As of Dec 16, 2022, our company performed in the top Quartile in the PUB Media, Movies & Entertainment Industry in the S&P Global Corporate Sustainability Assessment

Participant of the UN Global Compact and member of the following ESG indices



KEY TAKEAWAYS

JOSEPH OUGHOURLIAN

Grupo PRISA Chairman

KEY TAKEAWAYS

1

2022 has been a turbulent year impacted by the global macroeconomic difficulties. However, the Group has continued to deliver demonstrating the resilience of the businesses and **exceeding guidance 2022**.



Success in the **issuance of convertible notes exceeding expectations** to improve the Group's financial situation, demonstrates shareholders' support.



Continuous development of initiatives to bolster our sustainability commitment.



Despite macro uncertainties, we believe that **2023 will be another year of growth** for the Group.



Continued delivery keeping on track towards 2025 Strategic Plan goals.



Investor Relations

+34 91 330 1085 ir@prisa.com

www.prisa.com