

RESULTS PRESENTATION FY 2023

PROMOTORA DE INFORMACIONES, S.A. February 21st, 2024

DISCLAIMER

The information contained in this presentation has not been independently verified and is, in any case, subject to negotiation, changes and modifications.

None of the Company, its shareholders or any of their respective affiliates shall be liable for the accuracy or completeness of the information or statements included in this presentation, and in no event may its content be construed as any type of explicit or implicit representation or warranty made by the Company, its shareholders or any other such person. Likewise, none of the Company, its shareholders or any of their respective affiliates shall be liable in any respect whatsoever (whether in negligence or otherwise) for any loss or damage that may arise from the use of this presentation or of any content therein or otherwise arising in connection with the information contained in this presentation. You may not copy or distribute this presentation to any person.

The Company does not undertake to publish any possible modifications or revisions of the information, data or statements contained herein should there be any change in the strategy or intentions of the Company, or occurrence of unforeseeable facts or events that affect the Company's strategy or intentions.

This presentation may contain forward-looking statements with respect to the business, investments, financial condition, results of operations, dividends, strategy, plans and objectives of the Company. By their nature, forward-looking statements involve risk and uncertainty because they reflect the Company's current expectations and assumptions as to future events and circumstances that may not prove accurate. A number of factors, including political, economic and regulatory developments in Spain and the European Union, could cause actual results and developments to differ materially from those expressed or implied in any forward-looking statements contained herein.

The information contained in this presentation does not constitute an offer or invitation to purchase or subscribe for any ordinary shares, and neither it nor any part of it shall form the basis of or be relied upon in connection with any contract or commitment whatsoever.

ESG: Sustainalitycs Rated Badge: Copyright @2023 Sustainalytics. All rights reserved.

INDEX

PRISA GROUP FINANCIALS

SANTILLANA

KEY TAKEAWAYS

02

04

06













012023 CORPORATE
HIGHLIGHTS

03 PRISA MEDIA **05** ESG

2023 CORPORATE HIGHLIGHTS







FY 2023: CORPORATE HIGHLIGHTS

Delivering on our strategic roadmap

Excellent operational results



+11%

+32%

Strong operational improvement in both Education and Media

Balance sheet structure reinforced



€130m **convertible notes** issuance (82% already converted)

Junior debt repayment (€110m)

4.3x Net Debt/EBITDA (-1.9 vs Dec.2022)

Fullfillment of 2023 guidance



Our **2023 guidance** goals **achieved**, keeping **focused on 2025** strategic roadmap

Keeping focused on sustainability




Prisa sustainability commitment continues to move forward: Impact on people and society, Responsible management and Committed governance

A challenging year that the Group has managed to overcome successfully

GUIDANCE 2023 EXCEEDED

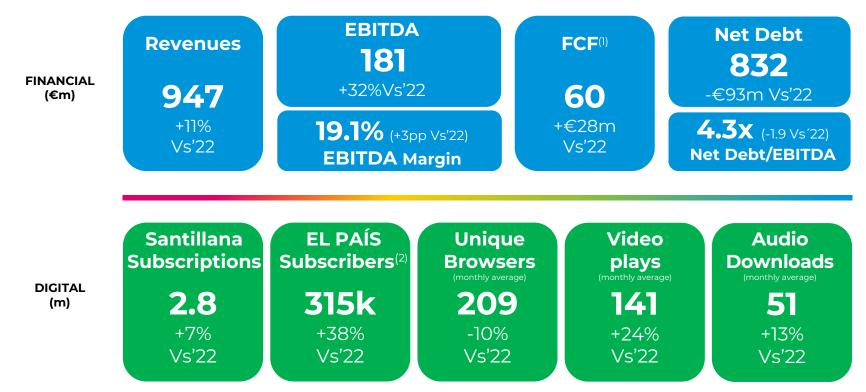
Meeting targets through all business lines



⁽¹⁾ FCF= cash flow before financing including IFRS 16 payments (leases)

FY 2023: RESULTS SUMMARY

Robust set of results proving business capacity



(¹)FCF= EBITDA ex Severance exp + WC + Capex + Taxes + Redundancies paid + Other cash flows and adjustments from operations + Financial investments + IFRS 16 (²)Digital-only subscribers

Update on convertible notes issuances

Additional issuance to complete debt reduction objective and bolster business growth

ISSUANCE 2023

First €130m Convertible Notes issuance allowed for initial partial prepayment of the Company's most expensive debt tranche (Junior debt indexed at Euribor+8%)

- 82% Notes converted up to now
- □ Next ordinary conversion period to be held in May 2024

ISSUANCE 2024

Up to €100m Convertible Notes issuance to complete Junior debt early cancelation and bolster business growth opportunities



Reduce financial cost of debt

Improving the Company's financial position and achieving greater cash Flow stability



Reduce financial leverage

Strengthening the Company's balance sheet and increasing headroom over financial covenants



Business growth

Harness potential opportunities to keep developing and boosting growth in the Group's businesses



Transaction open to participation

Any shareholder may subscribe the issuance and request the conversion of the Notes into shares during the corresponding periods Transaction supported by shareholders



FY 2023 PRISA GROUP: FINANCIAL SUMMARY

Great operational performance translated into positive financial results



Excellent operational results hitting an outstanding EBITDA and margin EBITDA which exceed guidance



Positive evolution of CF in 2023 in line with our expectations, driven by a significant growth of FCF and the issuance of convertible notes which offsets the increase in interest payments



Reduction of financial leverage, strengthening the balance sheet structure with a strong liquidity position

FY 2023 PRISA GROUP: OPERATING PERFORMANCE

Both businesses keep good performance and robust growth

REVENUES

+11% vs.2022

All business lines keep growing in both Education (public and private sales –learning systems and didactic-) and Media (Advertising, circulation and other).

EBITDA

Growth based on revenues expansion and operational improvement.

EBITDA MARGIN (%)



Increase in margins driven by revenues growth and cost efficiencies, offsetting inflation growth.

RESULTS (€m)	FY 2023	FY 2022	Var.	4Q 2023	4Q 2022	Var.	Var. 4Q ex ARG
Revenues	947	850	+11%	269	263	+2%	+8%
Expenses	766	713	+8%	209	194	+8%	+11%
EBITDA	181	138	+32%	60	68	-12%	+0%
% Margin	19.1%	16.2%	+3p.p.	22.3%	26.0%	-4p.p.	-7%
EBITDA ex severance costs	190	147	+29%	63	72	-12%	+0%
% Margin	20.1%	17.3%	+3p.p.	23.4%	27.2%	-4p.p.	-7%
EBIT Operating result	109	63	+72%	38	43	-13%	+6%

The significant contribution of extraordinary institutional sales in Santillana Argentina has diminished vs previous quarters, due to the strong devaluation of ARS/€ exchange rate until Dec-23 (-59% vs Sep-23 and -79% vs Dec-22). Comparing to FY2022 Santillana Argentina implies +€2.3M in revenues and +€5.3M in EBITDA.

- EBITDA 4Q2023 ex Santillana Argentina: €74M (+0.4% vs 4Q2022)
- EBITDA FY2023 ex Santillana Argentina: €164M (+30% vs FY2022)

FY 2023 PRISA GROUP: NET RESULT

High financial cost partially offset by stronger operating performance

OPERATING RESULT (EBIT)

+72% vs.2022

Boosted on the back of operational improvement.

FINANCIAL RESULT

Deterioration due to **higher interest rates, refinancing accounting impact** (while in 2022 refinancing had a positive accounting impact of €12m, in 2023 there has been a negative impact amounting to -€12m) and **hyperinflation** in Argentina.

NET PROFIT

Increase of equity method companies in 4Q coming from Radiópolis.

Excluding the refinancing accounting impact previously mentioned, net profit shows a +17% growth, €4m better compared to 2022, supported by operational improvement.

RESULTS (€m)	FY 2023	FY 2022	Var.	4Q 2023	4Q 2022	Var.
EBIT Operating result	109	63	+72%	38	43	-13%
Financial Result	-118	-72	-64%	-25	-30	+18%
Equithy method companies	14	6	+128%	12	2	+436%
Profit before tax	4	-3		25	15	+62%
Tax expense	35	10	+244%	20	-1	
Minority interest	1	0		1	1	-7%
Net Profit	-33	-13	-151%	4	15	-72%

FY 2023 PRISA GROUP: CASH FLOW

Operational improvement, convertible notes and lower M&A payments offset higher interest payments

FREE CASH FLOW

FCF generation has improved by **+€28m due to the outstanding operational performance**. During 4Q, due to the seasonality of the business, temporary working capital effects in the last quarters have been reversed.

INTERESTS PAID, M&A AND REFINANCING

Increase in interests paid mainly due to the increasing **Euribor**.

Proceeds obtained from the Convertible Notes and lower M&A (including in 2023 second and final payment related to radio minority purchase).

CASH FLOW



Improvement due to higher FCF, Convertible Notes and lower Radio minority purchase payment in 2023 which offset the increase in interest payments.

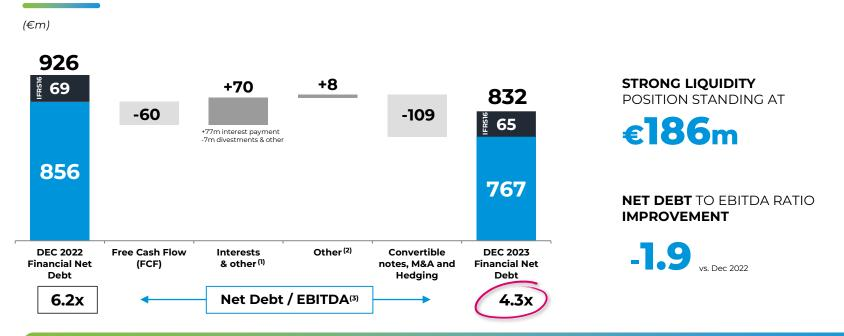
CASH FLOW (€m)	FY 2023	FY 2022	Var.	4Q 2023	4Q 2022	Var.
EBITDA ex severance costs	190	147	+43	63	72	-9
Working Capital	-42	0	-42	16	-24	+40
Capex	-43	-52	+8	-12	-17	+5
Taxes	-10	-15	+6	0	-3	+3
Others (1)	-12	-25	+13	-4	-5	+2
IFRS 16	-24	-24	0	-5	-6	+1
FCF (2)	60	31	+28	59	16	+43
Interest paid	-77	-51	-27	-20	-25	+5
Divestment & other	7	-2	+9	3	0	+2
CF before M&A and refinancing	-11	-21	+11	42	-8	+50
Convertible notes	128	0	+128	0	0	0
M&A, Hedging and Refinan.	-19	-54	+36	0	-5	+5
Cash Flow	98	-76	+174	42	-13	+55

⁽¹⁾ Others include mainly severance payments

^{(2) 2023} FCF does not include €9m coming from PNLD which will be received in 2024 (in 2022, €6m were pending at year end and finally received in 2023).

FY 2023 PRISA GROUP: FINANCIAL NET DEBT EVOLUTION

Focused on debt reduction whilst upholding strong liquidity position



Deleveraging in progress supported by convertible notes and good operational performance

⁽¹⁾ Includes mainly interests payments, divestments and dividends.

⁽²⁾ Includes mainly PIK, convertible notes coupon, accrued interest and impact of FX on Net debt.

⁽³⁾ Net Debt/EBITDA ratio calculated considering the financial leverage criteria defined in the Refinancing agreements.

GUIDANCE 2024



⁽¹⁾ FCF= cash flow before financing including IFRS 16 payments (leases).

⁽²⁾ Guidance for 2025 provided during the March 2022 Capital Markets Day.

⁽³⁾ EBITDA margin guidance 2025 is in the same range than Adjusted EBITDA margin guidance 2025, because no significant impact from severance expenses is expected by 2025.

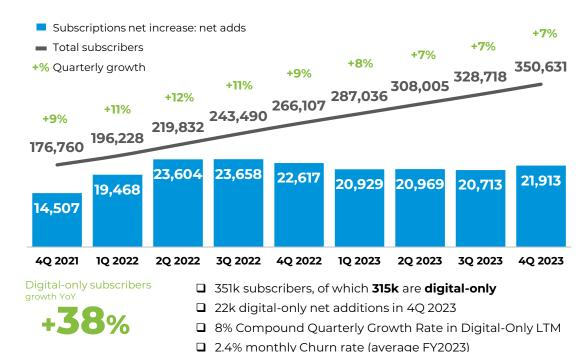


FY 2023 PRISA MEDIA: AUDIENCE

Our digital journey keeps coming along properly

KEY INDICATORS YoY 24m +1% Radio listeners(1) 1.2m +5% Print readers(1) 209m -10% Unique Browsers⁽²⁾ 51m +13% Audio downloads(2) 88m +10% Total Listening Hours⁽²⁾ 141m +24% Video plavs(2)

EL PAÍS SUBSCRIPTION EVOLUTION



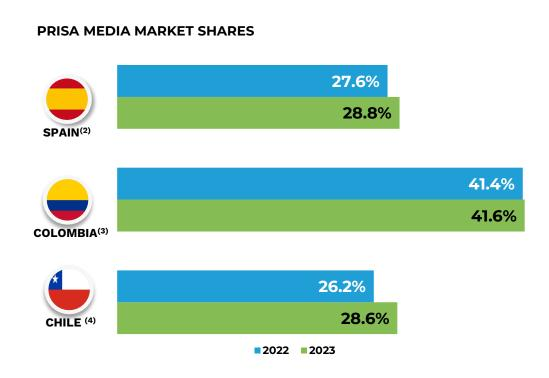
⁽¹⁾ Daily average.
(2) Monthly average

FY 2023 PRISA MEDIA: ADVERTISING

Our well diversified advertising mix led to +5% growth with market share increase across all geographies

KEY INSIGHTS

- Strong growth of +3.7% in Spain (vs. +2.0%¹ growth of total advertising market).
- Outstanding performance in Chile, with a +11.5% growth (vs +2.2% market growth).
- Slight increase in Colombia (+0.4%) in a flat market.
- Prisa Media US advertising growing at +32.0% in local currency.



⁽¹⁾ Excluding search, social media, influencers and classifieds.

⁽²⁾ i2P, December 2023, excluding local advertising in Press.

⁽³⁾ ASOMEDIOS, December 2023

⁽⁴⁾ Agencia de Medios, December 2023

FY 2023 PRISA MEDIA: OPERATING PERFORMANCE

Increase in revenues and EBITDA

ADVERTISING

Net advertising revenue growth mainly driven by Press (both online & offline) and Radio in Spain & Chile.

PAID CONTENT (Circulation)

Revenue increase mainly driven by online circulation growth that offsets the decline in offline circulation.

EBITDA

EBITDA improvement due to increase in advertising, circulation and other revenues (mainly strategic partnerships and audiovisual production), together with cost control initiatives.

RESULTS (€m)	FY 2023	FY 2022	Var.	4Q 2023	4Q 2022	Var.
Revenues	432	404	+7%	130	126	+3%
Advertising	325	310	+5%	104	100	+4%
Circulation	56	54	+3%	14	13	+8%
Others ¹	51	40	+26%	12	13	-7%
Expenses	381	356	+7%	101	96	+5%
Variable expense	88	74	+18%	24	24	+3%
Fixed expense	293	282	+4%	76	73	+5%
EBITDA	51	48	+6%	29	29	+0%
% Margin	11.7 %	11.8%	-0p.p.	22.6%	23.4%	-1p.p.
EBITDA ex severance costs	55	52	+5%	30	30	+2%
% Margin	12.7%	12.9%	-0p.p.	23.4%	23.8%	-0p.p.
EBIT Operating result	25	20	+25%	23	22	+5%

⁽¹⁾ Other revenues includes, among others, content production agreements both in audio and in video, affiliation, partnerships,...



FY 2023 SANTILLANA: SALES

Our market transformation journey keeps going ahead properly

LEARNING SYSTEMS SALES

Boosted by continuous market transformation.

+10% vs.2022

DIDACTIC SALES

Positive evolution across all geographies and **extraordinary institutional sales in Argentina** (€20.5m VS €12.9m in 2022).

+4% vs.202

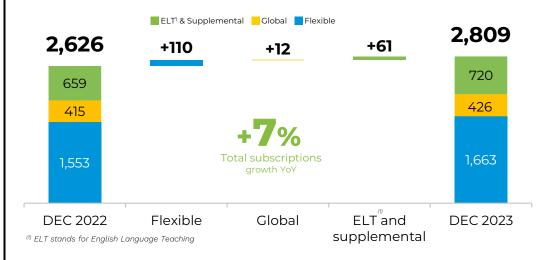
PUBLIC MARKET SALES

Good performance in **Brazil & Dom. Rep.** which offsets the lower sales in Mexico (Conaliteg).

+35% vs.2022

LEARNING SYSTEMS SUBSCRIPTIONS EVOLUTION (k)

Increase of subscription models in all business lines.



- +19% growth in FY 2023 North Campaign subscriptions.
- +9% YoY growth in supplemental and ELT models driven by cross-selling.
- Learning systems account for 71% of the private sales (excluding Santillana Argentina).

FY 2023 SANTILLANA: OPERATING PERFORMANCE

Increase in revenues, EBITDA and margins, with a 4Q very conditioned by Argentina

TOTAL REVENUES

+15% vs.2022

Private market

Strong performance of both subscription (+10%) and didactic (+4%) businesses, with additional contribution of extraordinary institutional sales in Argentina (€20.5m vs €12.9m in 2022).

Public market

Brilliant execution in FY 2023 driven by Brazil and Dominican Republic's results, which offset the lower sales in Mexico (Conaliteg).

RESULTS (€m)	FY 2023	FY 2022	Var.	4Q 2023	4Q 2022	Var.
Revenues	515	447	+15%	139	137	+1%
Expenses	380	351	+8%	107	97	+10%
EBITDA	135	96	+40%	32	41	-20%
% Margin	26.2%	21.5%	+5p.p.	23.3%	29.7%	-6p.p.
EBITDA ex severance costs	140	102	+37%	34	43	-21%
% Margin	27.1%	22.8%	+4p.p.	24.8%	31.6%	-7p.p.
EBIT Operating result	88	51	+72%	17	24	-29%

1		ex Argentina							
	4Q 2023	4Q 2022	Var. ex ARG						
ı	157	140	+12%						
ı	110	94	+17%						
	46	46	+1%						
	29.6%	32.7%	-10%						
	48	48	-0%						
ı	30.8%	34.5%	-11%						
	31	29	+6%						

Santillana

EBITDA



EBITDA margin expansion (+5p.p.) contributing to EBITDA improvement. No relevant FX impact.

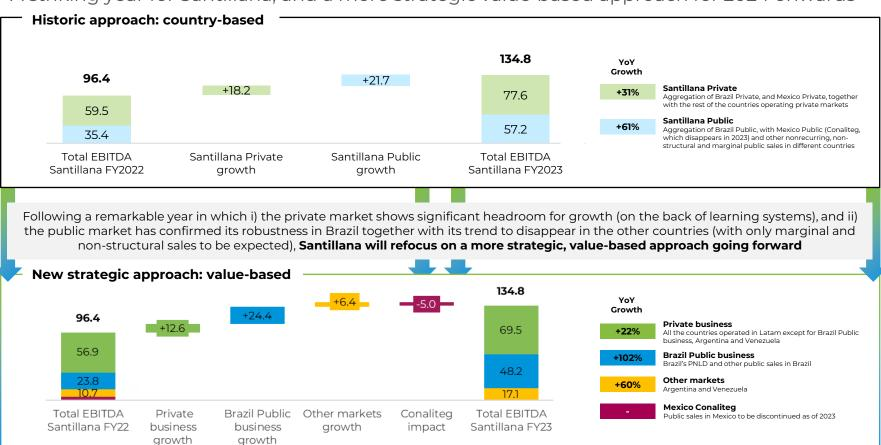
SANTILLANA ARGENTINA

The significant contribution of extraordinary institutional sales in Santillana Argentina has diminished vs previous quarters, due to the strong devaluation of ARS/€ exchange rate until Dec-23 (-59% vs Sep-23 and -79% vs Dec-22). Comparing to FY2022 Santillana Argentina implies +€2.3M in revenues and +€5.3M in EBITDA.

- EBITDA 4Q2023 ex Santillana Argentina: €46M (+1% vs 4Q2022)
- EBITDA FY2023 ex Santillana Argentina: €118M (+39% vs FY2022)

FY 2023 SANTILLANA: EBITDA BREAKDOWN

A striking year for Santillana, and a more strategic value-based approach for 2024 onwards





Q4 2023 ESG HIGHLIGHTS

Reinforcing our sustainability strategy and ESG impact



Commitment to reduce environmental impact

- ✓ PRISA has committed to set near- and long-term company-wide emission reductions in line with science-based net-zero with the SBTi
- ✓ Design of the first Environmental Management Plan
- ✓ Obtaining the carbon footprint registration seal awarded by MITECO*





Responsible and transparent Governance

- ✓ Implementation of compliance models across all countries where the group operates
- ✓ Establishment of a globally applicable data protection policy
- ✓ Enhancing our presence in major ESG indices and ratings



Positive impact on people, promoting equality and diversity

- ✓ Creation of **Prisa Media's Inclusive Advertising Guide**, promoting diversity and equity in the Group's own campaigns
- ✓ Content on sustainability and the SDGs in 98% of Santillana's new education projects
- ✓ Launch of the first **corporate volunteer program** "Ponte en Acción" featuring initiatives in digital inclusion, media literacy, social and humanitarian assistance, or environmental projects
- ✓ Development of **female talent** through the "Executive Development Program" aimed at fostering women's leadership

^{*}Ministerio para la Transición Ecológica y el Reto Demográfico (Ministry for Ecological Transition and the Demographic Challenge)



KEY TAKEAWAYS



The Group exceeds guidance 2023 with robust growth in both Education and Media



Reinforcement of the Group's balance sheet structure, working on deleveraging and strengthening cash position




Continuous development of initiatives to bolster our sustainability commitment



Delivering on our strategic roadmap on track towards 2025 Strategic Plan goals





Alternative Performance Measures (APMs)

EBITDA

The Group uses EBITDA as a **benchmark**, among others, to **monitor the performance** of its businesses and to **set its operational and strategic targets**, therefore, this "alternative performance measure" is important for the Group and is used by other companies in the sector. EBITDA is defined as operating results plus assets depreciation and amortization charge, impairment of goodwill and impairment of assets.

The Group also uses as an "alternative performance measure", the **EBITDA excluding severance expenses**, which is defined as the EBITDA plus the severance expenses. This measure is important as PRISA considers that this is a measure of the profitability and performance of its businesses as it provides information on the profitability of its assets net of severance expenses.

EXCHANGE RATES IMPACT PRISA defines the impact of exchange rates as the difference between the financial figure converted at the exchange rate of the current year and the same financial figure converted at the exchange rate of the previous year. The Group monitors both operating income and profit from operations excluding the aforementioned exchange rate effect for **comparability purposes and to measure management by isolating the effect of currency fluctuations** in the various countries. This "alternative performance measure" is therefore important in order to be able to measure and compare the Group's performance in isolation of the exchange rate effect, which distorts comparability between years.

NET BANK DEBT The Group's net bank debt is an "alternative measure of performance" and includes non-current and current bank borrowings, excluding present value in financial instruments/loan arrangements costs, diminished by current financial assets, cash and cash equivalents and is **important for the analysis of the Group's financial position**.

FREE CASH FLOW PRISA defines the free cash flow as the addition of the cash flow before financing including IFRS 16 payments (leases). This "alternative performance measure" is important for the Group as it shows the cash flow generation recurrent capacity of the company for debt service, excluding extraordinary items.





Participant of the UN Global Compact and member of the following ESG indices













Investor Relations +34 91 330 1085 ir@prisa.com www.prisa.com